هيئة الزكاة والضريبة والجمارك Zakat,Tax and Customs Authority

Simplified Guide **E-invoicing Requirements**Version 1



Content

• • •

Introduction	03
Key definitions to know	04
E-invoicing general overview	06
How to comply with e-invoicing requirements?	07
E-invoicing process for Phase One	08
E-invoicing process for Phase Two	10
QR code components	15
How to scan QR Code?	16
Most important things to avoid in e-invoicing	17
How to prepare for e-invoicing?	19
How to onboard an e-invoicing solution through "Fatoora" portal?	20
Examples of prohibited functionalities for e-invoicing	21
Contact us	22



Introduction

 $\bullet \bullet \bullet$

The Zakat, Tax and Customs Authority is implementing the second phase (Integration Phase) of e-invoicing starting from January 1, 2023, enforced in waves by targeted taxpayer groups. During this phase, taxpayers who are subject to the e-invoicing regulation must comply with all the requirements and integrate with ZATCA's system.

On December 4, 2021, the first phase (Generation phase) was implemented, which required taxpayers subject to the e-invoicing regulation to generate and keep tax invoices or debit and credit notes, using electronic systems compatible with e-invoicing requirements.

This guide aims to provide the taxpayers a non-technical overview of the E-invoicing implementation in the Kingdom of Saudi Arabia and its requirements to facilitate their readiness for first and second phase.





Illustrative example of E-invoicing solution



Key definitions to know



E-invoicing

Electronic procedure that aims to convert the issuing of paper invoices and notes into electronic process that allows the exchange and processing of invoices, credit and debit notes in a structured format between the buyer and seller through an integrated electronic solutions.



E-invoicing solutions

Online cash register, virtual cash register on tablets, e-invoicing software installed on a PC, e-invoicing software installed on phone or tablet and cloud-based solutions are examples of e-invoicing solutions.



E-invoice

An invoice that is generated in a structured electronic format through electronic means. A paper invoice that converted into an electronic format through coping, scanning, or any other method is not considered an electronic invoice.





QR-CODE

A type of matrix barcode, with a pattern of black and white squares that is machine readable by a QR code scanner or the camera of smart devices through the VAT app in order to enable basic validation of electronic invoices and electronic notes.



Tax Invoice

An invoice that is usually issued by a Business to another Business (B2B), containing all tax invoice elements.



Simplified Tax Invoice

An invoice that is usually issued by a Business to Consumer (B2C) containing all simplified tax invoice elements.



Integration

Integrating the taxpayer's e-invoicing solution with ZATCA's system ("Fatoora" portal) aiming to share the invoices.



E-invoicing general overview





December 4, 2020

Publication of the E-Invoicing Regulations

1



May 28, 2021

Publication of the E-Invoicing Resolution



Phase One (Generation phase) December 4, 2021

Taxpayers are required to generate and keep the compliant tax invoices and notes using compliant e-invoicing solutions





Phase Two (Integration phase) January 1, 2023

Taxpayers are required to integrate their e-invoicing solutions with ZATCA in waves by targeted taxpayer groups, where they will be notified by ZATCA on the date of their integration at least 6 months in advance

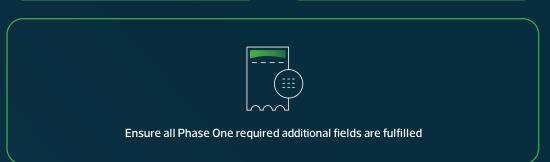


How to comply with e-invoicing requirements?









Phase one (Generation Phase)



Integrate the e-invoicing solution with «Fatoora» Portal



Ensure e-invoicing solution has the ability to connect to the internet



Generate and store e-invoices following the specified format (XML or PDF/A-3 with embedded XML)



Ensure all Phase Two required additional fields are fulfilled



To learn more about the Tax Invoice additiona fields click here

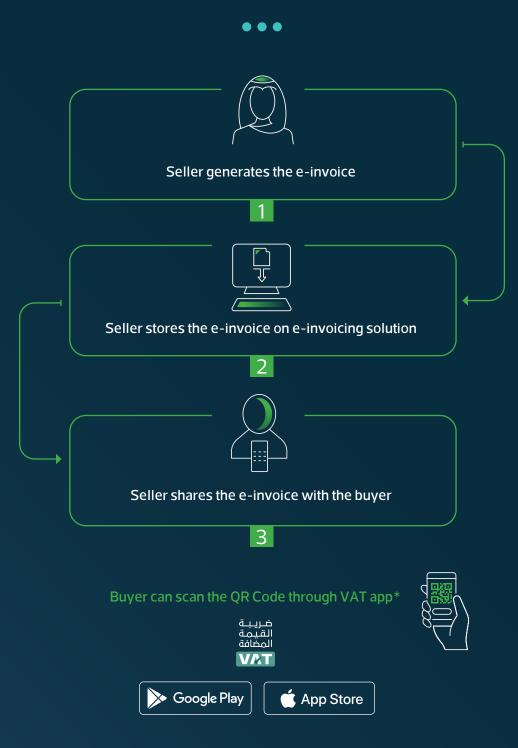
To learn more about the Simplified Tax Invoice additional fields click here





E-invoicing process for Phase One

E-invoicing process for Phase One







E-invoicing process for Phase Two



E-Invoicing Process for Phase Two Simplified Tax Invoice



Simplified Tax Invoice Example

• • •

Always include all mandatory fields and items for electronic invoice



Additional Phase 2 requirements for Simplified

Tax Invoices that are usually issued by a

Business to Consumer (B2C)

Additional Phase 1 requirements for Simplified

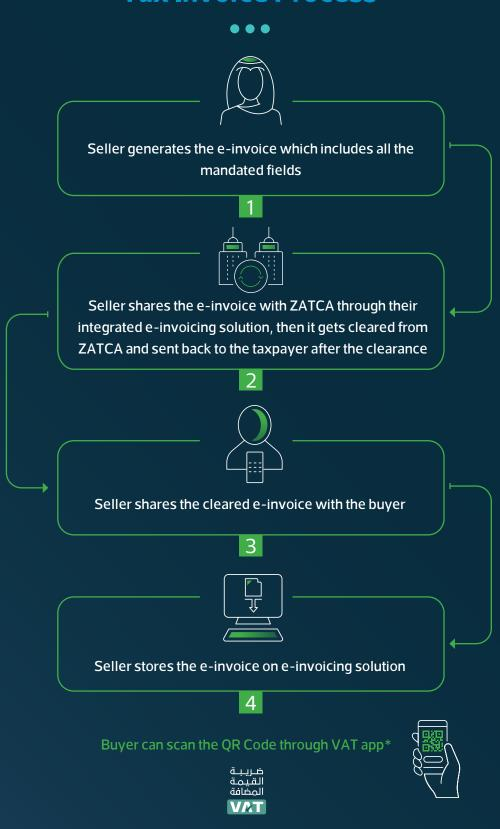
Tax Invoices that are usually issued by a

Business to Consumer (B2C)





E-Invoicing Process for Phase Two Tax Invoice Process









Tax Invoice Example

 $\bullet \bullet \bullet$

Always include all mandatory fields and items for electronic invoice



Additional Phase 2 requirements for Tax Invoices that are usually issued by a Business to another Business (B2B) Additional Phase 1 requirements for Tax
Invoices that are usually issued by a Business
to another Business (B2B)



QR code components

 \bullet

Illustrative example



Seller's name

VAT registration number of the seller

Date and time of invoice/note

VAT amount

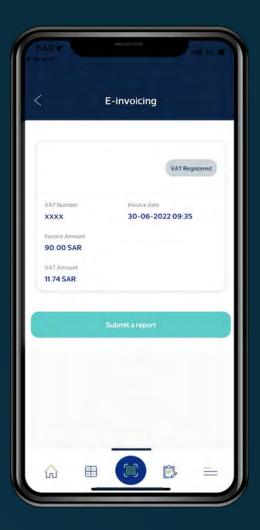
Total amount (with VAT) of invoice/note

The structure for building the QR code should follow the e-invoicing resolution



How to scan QR code?





The following information will be shown once the QR code is scanned using VAT app

. . .

Buyer can scan the QR Code through VAT app*











Most important things to avoid in e-invoicing

 $\bullet \bullet \bullet$

Phase one (Generation Phase)

1

Generating manual / handwritten invoices

2

Generating invoices that do not fulfill the e-invoicing requirements

3

Using an e-invoicing solution that is not compliant with the e-in-voicing requirements

4

Deleting e-invoices after generating them

Phase Two (Integration Phase)

5

Generating e-invoices using an e-invoicing solution which is not integrated with ZATCA



Check the guide on debit and credit notes (Link)







How to prepare for e-invoicing?













Ensure the readiness of your employees to use the e-invoicing solution



See the list of technology solutions providers $\ensuremath{^*}$

Press here

How to onboard an e-invoicing solution through

"Fatoora" portal?

. . .



Taxpayer gets notified

ZATCA notifies the taxpayer on their specific integration wave













Examples of prohibited functionalities for e-invoicing



Phase one (Generation Phase)

Lack of user management feature

Tampering of the e-invoices or notes and records

Ability to create multiple e-invoices sequence

Phase Two (Integration Phase)

Export of cryptographic stamp private key

Date and time change of the e-invoicing solution



*For more information about the prohibited specifications and functional characteristics, please see the controls and requirements for implementing the provisions of the electronic billing regulation.

Press here



For more support on e-invoicing, contact us through our official channels

 $\bullet \bullet \bullet$



Call Center (19993)



Twitter @zatca_sa



Live Chats



zatca.gov.sa



Email (info@zatca.gov.sa)



! External Document

This guide has been prepared for educational and awareness purposes only, its content may be modified at any time. It is not considered in any way binding to ZATCA and is not considered in any way a legal consultation. It cannot be relied upon as a legal reference in and of itself, It is always necessary to refer to the applicable regulations in this regard. Every person subject to zakat, tax and customs laws must check his duties and obligations, he is solely responsible for compliance with these regulations. ZATCA shall not be responsible in any way for any damage or loss The taxpayer is exposed to that results from non-compliance with the applicable regulations.